Project Outcomes Report for the UMBC High Performance Computing Facility Supported by the National Science Foundation, grant nos. CNS-0821258 CNS-1228778 Contact: Dr. Matthias K. Gobbert (PI), 410-455-2404, gobbert@umbc.edu, hpcf.umbc.edu Department of Mathematics and Statistics, University of Maryland, Baltimore County (UMBC)

The UMBC High Performance Computing Facility (HPCF) is the community-based, interdisciplinary core facility for scientific computing and research on parallel algorithms at UMBC. This MRI grant to a group of 30 researchers from ten academic departments and research centers has been instrumental in fostering a true campus culture of computing. Since HPCF's inception in 2008, over 400 users have profited from its computing clusters, including undergraduate and graduate student. In one month alone, the system had active use by about 30 research groups with over 100 users. In total since 2008, the users generated over 200 publications, including 77 papers in peer-reviewed journals (including Nature, Science, and other top-tier journals in their fields), 24 refereed conference papers, and 28 theses.

This grant from the NSF funded the extension for about \$500k in 2013 by 72 nodes with two eight-core Intel E5-2650v2 Ivy Bridge CPUs and 64 GB memory that include 19 hybrid nodes with two high-end NVIDIA K20 GPUs (graphics processing units) designed for scientific computing and 19 hybrid nodes with two cutting-edge 60-core Intel Phi 5110P accelerators. All nodes are connected via widebandwidth, low-latency InfiniBand interconnect to a central storage of more than 750 TB. Together with UMBC and other faculty contributions and a significant gift of compute nodes from NASA, the total system is now valued at over \$1.5M.

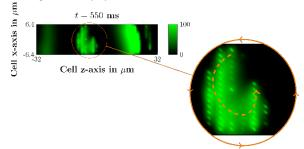
The system administration for HPCF is provided by the UMBC Division of Information Technology, leading to valuable significant job training for its staff. HPCF users have access to consulting support provided by dedicated full-time graduate assistants funded by UMBC, who also maintain the HPCF webpage. See hpcf.umbc.edu for detailed information on HPCF, extensive usage instructions, and lists of projects and publications. The following research snippets show the wide range of impact of HPCF enabled by this MRI funding.

1. The REU (Research Experiences for Undergraduates) Site: Interdisciplinary Program in High Performance Computing (hpcreu.umbc.edu) in the Department of Mathematics and Statistics is a workforce development program funded by NSF, NSA, and DOD that trains participants in scientific, statistical, and parallel computing and engages them in research teams working on interdisciplinary projects. From its inception in 2010, it has trained 105 participants, including 28 African Americans, 14 Asians, 1 Native American, and 13 Hispanics, as well as 3 students with disabilities and 3 military veterans. The program has leveraged its direct federal funding of over \$1.3M through a partnership with UMBC's renowned Meyerhoff Scholars Program (meyerhoff.umbc.edu). This program has to its credit three students who have been awarded NSF Graduate Research Fellowships.



2015 group photo of all 33 participants in the REU Site: Interdisciplinary Program in High Performance Computing with graduate assistants, faculty mentors, and project clients after poster and oral presentations at the UMBC Summer Undergraduate Research Fest (surf.umbc.edu).

2. Dr. Zana Coulibaly (Ph.D. August 2015, now post-doc at UC Davis) and Dr. Bradford E. Peercy, Department of Mathematics and Statistics, achieved spontaneous spiral-shaped calcium waves in a heart cell for the first time with a model with discrete point sources in long-time simulations. Sophisticated parallel code using HPCF makes adding more biophysical realism now feasible.




Discrete calcium release sites within a model 3-D cardiac cell support spontaneous generation of spiral waves. Calcium (green) propagates in a fire-diffuse-fire mechanism requiring a sophisticated parallel algorithm to simulate 1 second of real time within tens of minutes.

3. The new state-of-the-art hybrid nodes with GPUs and Intel Phi accelerators has enabled new research and education focusing on modern computing paradigms. Dr. Xuan Huang (Ph.D. May 2015, advisor Dr. Matthias K. Gobbert, now at the MathWorks, Inc.) showed speedup using massively parallel GPUs, while simultaneously decreasing energy consumption and cooling requirements. Ph.D. candidate Samuel Khuvis (Ph.D. May 2016 anticipated, advisor Dr. Matthias K. Gobbert) is researching the capabilities of many-core Intel Phi accelerators for reallife algorithms.

ine algorithms.			
nodes (GPU/node)	$32 \times 32 \times 129$	$64 \times 64 \times 256$	$128\times128\times512$
1 node (16 cores)	00:12:58	02:25:55	26:53:37
1 node (1 GPU)	00:16:47(0.77)	01:44:13(1.40)	15:32:34 (1.73)
1 node (2 GPUs)	00:11:47(1.10)	00:59:53(2.44)	08:18:18 (3.24)
2 nodes (16 cores)	00:07:24	01:10:26	13:56:38
2 nodes (1 GPU)	00:12:20 (1.05)	00:58:12 (2.51)	08:14:26 (3.26)
2 nodes (2 GPUs)	00:09:27 (1.37)	$00:35:31 \ (4.11)$	04:25:55 (6.07)
4 nodes (16 cores)	00:06:30	00:39:04	07:21:17
4 nodes (1 GPU)	00:09:46(1.33)	00:34:36(4.22)	04:20:56 (6.18)
4 nodes (2 GPUs)	00:08:25 (1.54)	00:24:21 (5.99)	02:28:00(10.90)
8 nodes (16 cores)	00:07:26	00:25:46	03:54:47
8 nodes (1 GPU)	00:08:32(1.52)	00:24:58(5.84)	02:24:46 (11.15)
8 nodes (2 GPUs)	00:08:10(1.59)	00:20:27(7.14)	01:31:22 (17.66)
16 nodes (16 cores)	N/A	00:21:29	02:17:48
16 nodes (1 GPU)	00:08:19(1.56)	00:20:45(7.03)	01:30:06(17.91)
16 nodes (2 GPUs)	00:08:11(1.58)	00:19:57(7.31)	01:06:17(24.34)

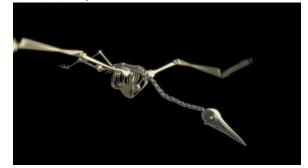
Simulation times in hours:minutes:seconds (in parentheses: relative speedup over 1 node / 16 core run) of calcium wave code for three mesh sizes of the 3-D domain, demonstrating that for larger meshes run times with GPUs are much faster than using CPUs only.

4. Dr. Meilin Yu from the Department of Mechanical Engineering has been using HPCF for high-fidelity computational fluid dynamics (CFD) simulation of challenging unsteady aerodynamic problems. HPCF's large number of cores enabled the simulation of the laminar-turbulent transition flow over an NACA0012 wing at different Reynolds numbers with an in-house high-order accurate large eddy simulation (LES) flow solver that is parallelized using the Message Passing Interface (MPI).



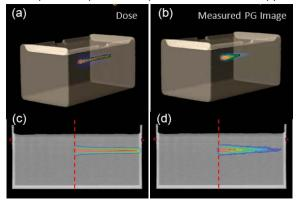
Flow field from LES of laminar-turbulent transition over a NACA0012 wing at Reynolds number 50,000. The angle of attack (AoA) is 8 degrees. Vortex structures are indicated by the Q-criterion colored with streamwise velocity.

5. Ryan Zuber and Dan Bailey from the Imaging Research Center (irc.umbc.edu) used HPCF to render a series of 3D animations depicting an anatomically correct whooping crane skeleton in motion for a film by Cathy Cook in the Visual Arts Department entitled Prehistoric Resurrection. The film visually connects prehistoric references to crane survival and longevity through the beauty of movement and the tools of technology. The cluster in HPCF made feasible the rendering of 6,986 frames at full HD resolution with 32 bit color depth (high dynamic range) for a total of 7,243,084,800 pixels rendered for the movie.



Animation of an anatomically correct whooping crane skeleton with realistic light reflections from surface to surface, in particular to the underside of the skeleton.

6. The group of Dr. Jerimy Polf at the University of Maryland School of Medicine, in collaboration with UMBC, used HPCF to reconstruct computationally the world's first 3D image of the prompt gamma rays emitted during irradiation of water with a clinical proton therapy beam. Using this as preliminary data, that group were just awarded an R01 grant from the NIH to develop this technology into a clinically usable imaging system to be used to help verify and improve the precision of proton beam radiotherapy.



3D images and 2D central axis profiles with distal 90% beam range (dashed red line) of a dose of proton beam radiotherapy delivered by a 150 MeV pencil beam, (a) and (c) calculated by a treatment planning system and (b) and (d) reconstructed by computation from data.